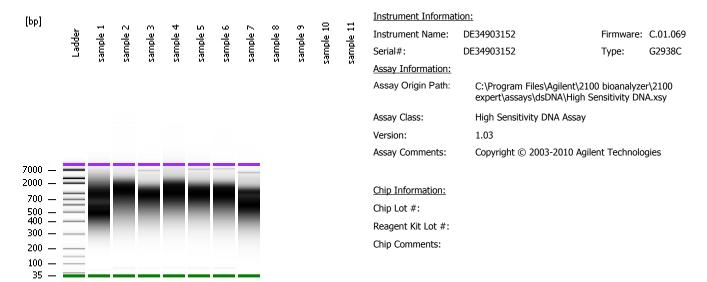
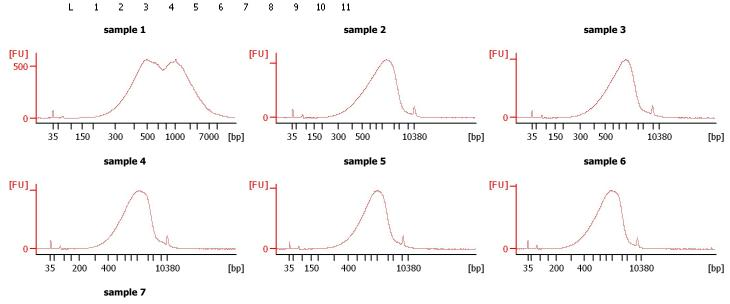
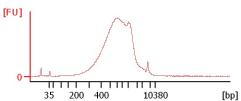
2018-02-07_001.xad Page 1 of 4

Assay Class: High Sensitivity DNA Assay Created: 2/7/2018 3:53:06 PM Data Path: C:\... bioanalyzer\2100 expert\data\2018-02-07\2018-02-07_001.xad Created: 2/7/2018 4:22:59 PM

Electrophoresis File Run Summary







2018-02-07_001.xad Page 2 of 4

Assay Class: High Sensitivity DNA Assay C:\... bioanalyzer\2100 expert\data\2018-02-07\2018-02-07_001.xad C:\... bioanalyzer\2100 expert\data\2018-02-07\2018-02-07_001.xad C:\...

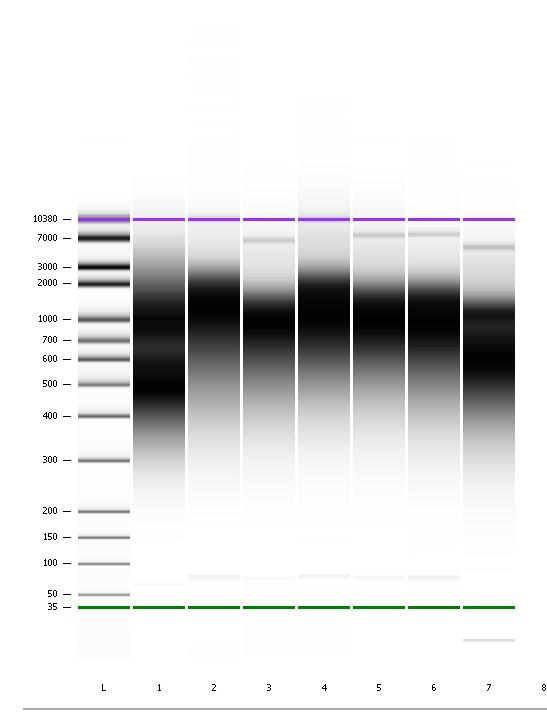
Electrophoresis File Run Summary (Chip Summary)

Sample Name	Sample Comment	Rest. Digest	Status	Observation	Result Label	Result Color
sample 1			~			
sample 2			~			
sample 3			~			
sample 4			~			
sample 5			~			
sample 6			~			
sample 7			~			
sample 8						
sample 9						
sample 10						
sample 11						
Ladder			~			
Chip Lot #			Reage	nt Kit Lot #		

Chip Comments:

2018-02-07_001.xad Page 3 of 4

Assay Class: Data Path:		High Sensitivity DNA Assay C:\ bioanalyzer\2100 expert\data\2018-02-07\2018-02-07_001.xad								Created: Modified:	2/7/2018 3:53:06 PM 2/7/2018 4:22:59 PM	
Gel Image												
[bp]	Ladder	sample 1	sample 2	sample 3	sample 4	sample 5	sample 6	sample 7	sample 8	sample 9	ample 10	ample 11



11

10

2018-02-07_001.xad Page 4 of

Assay Class:

 $\label{ligh-sensitivity} \begin{tabular}{ll} High Sensitivity DNA Assay \\ C:\... bioanalyzer $\2100$ expert $\data \2018-02-07 \2018-02-07 \2018-02-07 \end{tabular}$ 2/7/2018 3:53:06 PM 2/7/2018 4:22:59 PM Created: Data Path: Modified:

Invalid Samples

Sample 8 has not been run, no results available.

Sample 9 has not been run, no results available.

Sample 10 has not been run, no results available.

Sample 11 has not been run, no results available.